JUMO GmbH & Co. KG

Delivery address: Mackenrodtstraße 14,

36039 Fulda, Germany Postal address: 36035 Fulda, Germany

+49 661 6003-0 Phone: +49 661 6003-607 Fax: e-mail: mail@jumo.net Internet: www.jumo.net

JUMO Instrument Co. Ltd.

JUMO House Temple Bank, Riverway Harlow, Essex CM 20 2TT, UK Phone: +44 1279 635533

+44 1279 635262 e-mail: sales@jumo.co.uk Internet: www.jumo.co.uk

JUMO Process Control, Inc.

8 Technology Boulevard Canastota, NY 13032, USA 315-697-JUMO Phone: 1-800-554-JUMO

315-697-5867 e-mail: info@jumo.us Internet: www.jumo.us



Data Sheet 40.4201

Pressure and differential pressure switch for air, smoke and flue gases

Adjustment range from 0.4 to 150mbar

Brief description

Pressure and differential pressure switches Type 4 ADS are used to measure vacuum, pressure or differential pressure in HVAC and filter technology, for example.

Pressure and differential pressure switches consist essentially of base, diaphragm, intermediate disc, case and protective cover. When used as pressure or vacuum switch, the base and diaphragm with disc form the pressure chamber.

When used as a differential pressure switch, the base and a second diaphragm with intermediate disc form the two pressure chambers.

A pressure change in the pressure chamber causes an axial displacement of a pin linked to the diaphragm. When the selected switching point is reached, a spring-loaded contact is activated.



Type 4 ADS-82

Technical data

Case

polycarbonate

Parts in contact with medium polycarbonate

Diaphragm

NRR

Pressure connection

2x tubing nipple 4.6mm dia.

Cable entry

Pg 11

Electrical connection

screw terminals for up to 2.5 mm² conductor cross-section

Type of contact

single-pole as changeover switch fine silver (Ag)

Protection

IP 54

Adjustment ranges, differential

Adjustment range mbar	Differential ∆p in mbar
0.4 to 3	⊴0.3
1 to 10	⊴0.5
2.5 to 50	⊴1
30 to 150	<3

Max. operating pressure

0 - 500 mbar

Switching point accuracy

The setpoint indicated on the scale conforms to the actual value with a tolerance of + 15%.

Rating

6A, 250 V AC, 50 - 60 Hz p.f. = 13A, 250 V AC, 50 - 60 Hz, p.f. = 0.6

Permissible ambient temperature and temperature of medium

-15 to +60°C

Switching function with rising pressure

1 n.c. opening, 2 n.o. closing

Switching function with falling pressure

1 n.c. closing, 2 n.o. opening

Operating position

The standard operating position is with the diaphragm standing vertically; with horizontal face-up mounting, the pressure monitor switches when the pressure is about 0.5 mbar higher.

With horizontal face-down mounting, the pressure monitor switches when the pressure is about 0.5 mbar lower.

In an intermediate position, the pressure monitor will switch at a pressure that deviates by a maximum of ± 0.5 mbar from the selected setpoint.

Accessories

HVAC installation kit, consisting of:

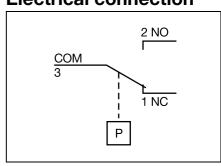
2 tube connections

6 self-tapping screws

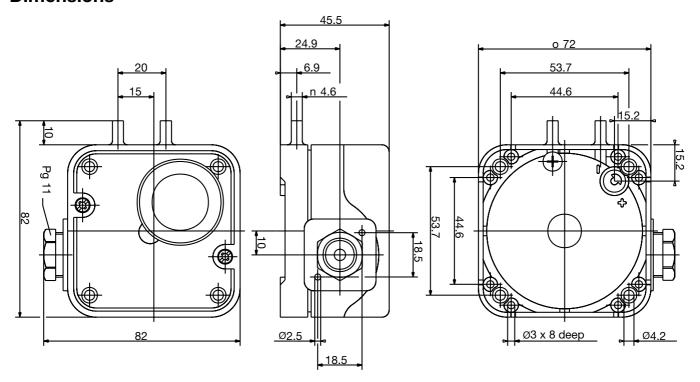
2 extension tubes

1 plastic fixing bracket


Electrical connection



Dimensions



Ordering details



6.00/00384382 Subject to modification.