Beta R 5 5 5

Bet

2021

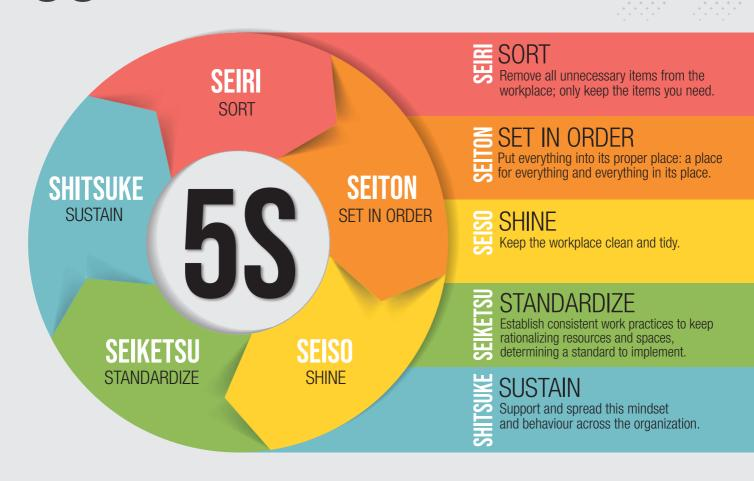



LO DULAR

www.beta-tools.com

S

is a workplace organization method of Japanese origin. The name is derived from the western transcription of 5 Japanese words: **seiri, seiton, seiso, seiketsu and shitsuke.**





Following the 5 steps identified by the words allows a systematic, repeatable method to be implemented with a view to optimized working standards and enhanced operating performance.



BENEFITS

Reduced time loss and improved cost-effectiveness

A proper organization and transport system for your tools will allow you to have everything you need, where you need it, and within reach.

Enhanced quality and productivity

Standard equipment does not always cater to our needs. Creating your equipment on an item-by-item basis will allow you to fully adapt it to your requirements, which will result in improved reliability and performance.


Fewer work accidents

Most accidents occur while using tools.

Arranging all necessary items so that they can be easily selected for use and removing all unnecessary items will allow you to minimize misuse and reduce hazards.

Greater efficiency

Reducing the number of defects and errors will allow you to avoid delays, optimize processes and improve the company's results and efficiency.



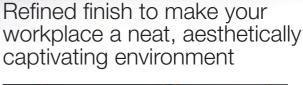
Beta BESS WORKSHOP EQUIPMENT C55

The modular workshop combination that allows you to create a modern work environment customized to fit your space and storage needs. Choose from a wide range of solutions sharing high quality standards, designed to make the most of your time by optimizing work.



SPACE ORGANIZATION

A rationally organized workbench system as synonymous with optimized work





QUALITY

Beta's best "Made in Italy" quality to furnish your workshop







C55

Comprehensive workshop equipment combination

Comprehensive combination comprising:

- Single-door tool cabinet (C55A1)
- Two-door tool cabinet (C55A2)
- Workbench (C55B0/2)
- Workbench with sockets (C55PRO BO/2)
- Mobile roller cab with 7 drawers (C55C7)
- Fixed module with 2 storage drawers (C55M2)
 Fixed module with 7 drawers (C55M7)
- Fixed service module (C55MS)
- Tool panel with suspended cabinets (C55/2PM)
- Tool panel with shutter (C55PS-0)







Cabinets fitted with 3 interior. vertically adjustable shelves



Compressed air outlet with built-in roller Ø 8 mm. Hose length: 10 m

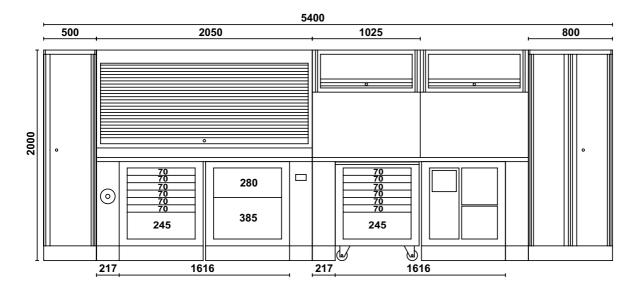


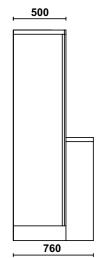
Aluminium drawer front complete with quick release system throughout length of drawer



Aluminium shutter with lock for protecting tools

WORKSHOP EQUIPMENT COMBINATION









Suspended cabinets fitted with gas springs making it easier to open/close doors



Framework



Schuko socket 16+10A and EU Plug 10A



Drawers can accommodate thermoformed tool trays available in price list



Mobile roller cab with 2 fixed and 2 steering wheels, making it easy to pull it out



Adjustable supporting feet suitable for uneven surfaces

WORKSHOP EQUIPMENT COMBINATION

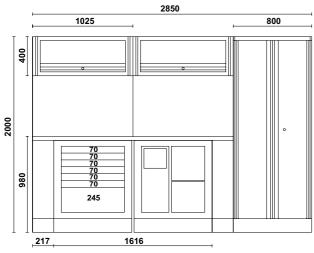


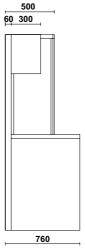
Workshop equipment combination


Combination comprising:

- Two-door tool cabinet (C55A2)
- Workbench (C55B0/2)
- Fixed module with 7 drawers (C55M7)
- Fixed service module (C55MS)
- Tool panel with suspended cabinets (C55/2PM)









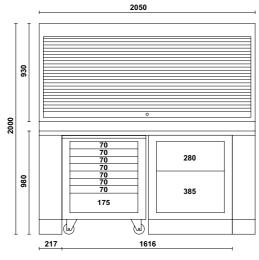


Workshop equipment combination

Combination comprising:

- Workbench (C55B0/2)
- Mobile roller cab module with 8 drawers (C55C8)
 Fixed module with 2 storage drawers (C55M2)
 Wall tool system with shutter (C55PS-0)







WORKBENCH


Choosing the workbench means the first step in any workshop furniture project. We at Beta offer pre-arranged solutions in versions 2, 2.8 and 4 metres in length (pages 11÷13), in grey and orange colours. However, you can configure the workbench according to your requirements, choosing the worktop (page 15) and the legs (page 14), which can be used for both sides, are fitted with vertically adjustable feet and are available in single and double versions, with power sockets and hose or cable reels.

The **modules** under the workbenches are the heart of the project: mobile or fixed, with drawers or service equipment (pages 16÷19).

The modular system also provides several different solutions for the **upper part**: plain, suspended or shuttered panels, which can accommodate power sockets (pages 20÷24).

Furthermore, a wide range of **accessories** allows you to complete the project, adapting it to your requirements (page 28).

The modular project can be extended and changed in time, as requirements and available spaces vary.











Two versions differ in worktop colour

2-m-long workbench


Worktop (2050x700 mm) covered with a shockproof, non-scratch PVC coat, resistant to hydrocarbons

- Holes for a vice (1599F/150, to be ordered separately)
- Can accommodate 2 modules under worktop
- · Vertically adjustable feet









C55PRO B/2





Two versions differ in worktop colour

2-m-long workbench

Worktop (2050x700 mm) covered with a shockproof, non-scratch PVC coat, resistant to hydrocarbons **Built-in sockets and roller:**

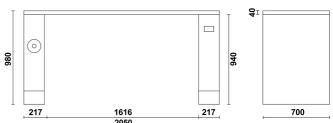
- Schuko socket+16+10A
- EU Plug 10A
- Compressed air outlet and roller, Ø 8 mm. Hose length: 10 m
- Holes for a vice (1599F/150, to be ordered separately)
- Can accommodate 2 modules under worktop
- · Vertically adjustable feet











C55B/2,8





Two versions differ in worktop colour

2.8-m-long workbench


Worktop (2850x700 mm) covered with a shockproof, non-scratch PVC coat, resistant to hydrocarbons

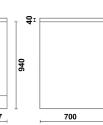
- Holes for a vice (1599F/150, to be ordered separately)
- Can accommodate 3 modules under worktop
- Vertically adjustable feet











C55PRO B/2,8





Two versions differ in worktop colour

2.8-m-long workbench

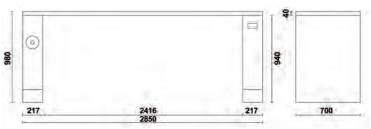
Worktop (2850x700 mm) covered with a shockproof, non-scratch PVC coat, resistant to hydrocarbons Built-in sockets and roller:

- Schuko socket+16+10A
- EU Plug 10A
- Compressed air outlet and roller Ø 8 mm.
 Hose length: 10 m
- Holes for a vice (1599F/150, to be ordered separately)
- Can accommodate 3 modules under worktop
- · Vertically adjustable feet















Two versions differ in worktop colour

Double 4-m-long workbench with central leg

Worktop (4100x700 mm) covered with a shockproof, non-scratch PVC coat, resistant to hydrocarbons • Holes for a vice 1599F/150 (to be ordered separately)

- Vertically adjustable feet
- Double central leg with compartment and slide-away door, 350x750 mm











Double 4-m-long workbench with central leg

Worktop (4100x700 mm) covered with a shockproof, non-scratch PVC coat, resistant to hydrocarbons **Built-in sockets and roller:**

- Schuko socket+16+10A
- EU Plug 10A
- Compressed air outlet and roller Ø 8 mm. Hose length: 10 m
- Holes for a vice (1599F/150, to be ordered separately)
- Vertically adjustable feet
- Central double leg with slide-away door compartment, 365x750 mm







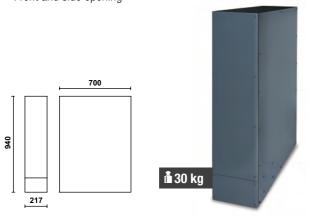


C55B/G

3 055000096

Universal leg for workbench

- With vertically adjustable feet
- Can be used for both workbench sides
- Front and side opening

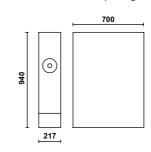


C55B/GAA

4 055000099

Universal leg for workbench with built-in hose reel

- Built-in automatic hose reel for compressed air or cold water (Ø 8 mm) item 1901BM/8
- Hose length: 10 m
- With vertically adjustable feet
- Front and side opening

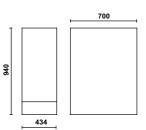




C55B/GDS

Double leg for adjoining workbenches

- Compartment with slide-away door, 365x750 mm
- With vertically adjustable feet





C55B/GDP<u>New Item</u>

Double leg for adjoining workbenches

- Paper roll holder compartment
- Compartment with door
- · With vertically adjustable feet



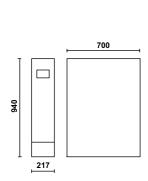


3 055000097

Universal leg with power sockets for workbench

- Schuko socket+16+10A
- EU Plug 10A
- With vertically adjustable feet

Front and side opening

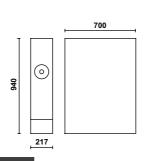




3 055000094

Universal leg with built-in electrical cable reel for workbench

- Built-in automatic cable reel with Schuko type socket item 1848.
- Cable length: 15 m
- Thermally protected
- With vertically adjustable feet
- Front and side opening





C55/PL-1,024





Two versions differ in worktop colour

1-m-long worktop for extension of workbench

Painted sheet metal worktop (1024x700 mm) covered with a shockproof, non-scratch PVC coat, resistant to hydrocarbons



i 21 kg

C55B PT/2





Two versions differ in worktop colour

2-m-long worktop, for workbench

Painted sheet metal worktop (2050x700 mm) covered with a shockproof, non-scratch PVC coat, resistant to hydrocarbons Holes for a vice (1599F/150, to be ordered separately)



2050

C55B PT/2,8





Two versions differ in workton colour

2.8-m-long worktop, for workbench

Painted sheet metal worktop (2850x700 mm) covered with a shockproof, non-scratch PVC coat, resistant to hydrocarbons Holes for a vice (1599F/150, to be ordered separately)

2850

i 61 kg

C55RB

Scratch-proof PVC coat resistant to hydrocarbons

for 700x700mm long workbench

3 055000199

for 1-m-long workbench

..... 055000198



for 2-m-long workbench

3 055000195

for 2.8-m-long workbench

..... 055000196

A MAX

1599F/150

Parallel bench vice


with hardened top and slides

L1 BxH Ø A Max 150 mm 125x62 mm 13 mm 200 mm

C55B/VS

Lower workbench bracket for workshop workbenches

Dimensions: 800x230x60 mm

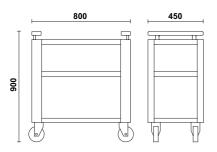


WORKBENCH MODULES

3 055000219

Trolley

- 3 tops covered in antislip ribbed rubber
- Ergonomic handle
- Two fixing options for central worktop
- Four castors Ø 100 mm: 2 fixed and 2 steering with brake
- Static load capacity: 200 kg (distributed between 3 shelves)



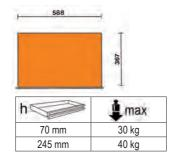




Mobile roller cab with 7 drawers

- **7 drawers (588x367 mm), with ball bearing slides** 4 castors Ø 100 mm, 2 fixed (one with brake) and 2 steering
- Aluminium opening system throughout length of drawer
- Drawer bases protected by foamed rubber mats
- Front centralized lock
- Can be fitted with foam trays

937

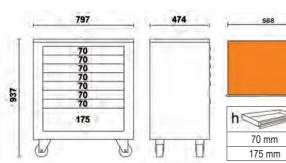


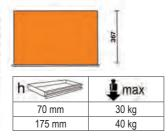


Mobile roller cab with 8 drawers

8 drawers (588x367 mm) with ball bearing slides

- 4 castors Ø 100 mm, 2 fixed (one with brake) and 2 steering
- Aluminium opening system throughout length of drawer
- Drawer bases protected by foamed rubber mats
- Front centralized lock
- Can be fitted with foam trays





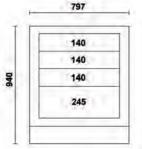


FIXED WORKBENCH MODULES

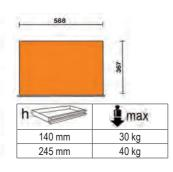
C55M4

Fixed module with 4 drawers

- 4 drawers (588x367 mm) with ball bearing slides
- · Aluminium opening system throughout length of drawer
- Drawer bases protected by foamed rubber mats
- Front centralized lock







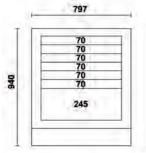


C55N7

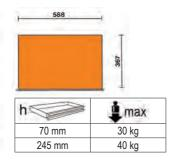
Fixed module with 7 drawers

7 drawers (588x367 mm) with ball bearing slides

- Aluminium opening system throughout length of drawer
- Drawer bases protected by foamed rubber mats
- Front centralized lock
- Can be fitted with foam trays







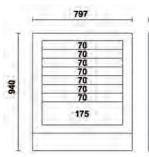


C55M8

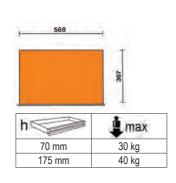
Fixed module with 8 drawers

8 drawers (588x367 mm) with ball bearing slides

- Aluminium opening system throughout length of drawer
- Drawer bases protected by foamed rubber mats
- Front centralized lock
- Can be fitted with foam trays









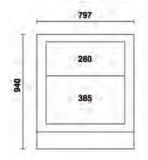
FIXED WORKBENCH MODULES

C55M2

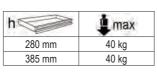
Fixed module with 2 drawers

2 drawers (588x367mm) with ball bearing slides

- Aluminium opening system throughout length of drawer
- Drawer bases protected by foamed rubber mats
- Front centralized lock









C55MS ... 055000204

Fixed service module

- Built-in waste bin
- Perforated paper roll compartment
- Storage drawer, 305x270 mm



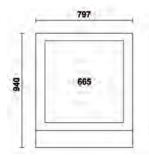






Fixed module for separate waste

- Pull-out waste compartment (588x465 mm) with ball bearing slides
- 2 capacious pull-out interior containers for sorting waste







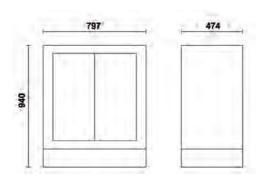


FIXED WORKBENCH MODULES

..... 055000205

Fixed two-door module

- Push Pull opening
- With lock
- Interior shelf, vertically adjustable



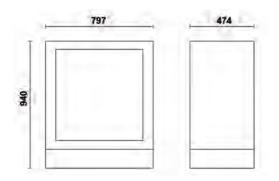


..... 055000210

Fixed oil distribution module

- 2 reels with 7m 1/2" hose includedComplete with 2 oil guns with digital litre counter with automatic drip catcher.
 - max. delivery rate: 0÷35 l/min viscosity: 8÷5000 mPas

BACK









WALL SYSTEMS



C55PFA-1,0

3 055000316

Self-supporting perforated panel, 1-m-long

Perforated steel tool panel (1024x25x1000 mm)



C55PM

3. 055000302

Suspended cabinet, 1-m-long

Dimensions: 1024x400x300 mm; fitted with gas springs, making it easier to open and close door

C55PT1,0X0,6

3. 055000314

Under-cabinet panel, 1-m-long

Dimensions: 1024x25x620 mm



C55PM

3. 055000302

Suspended cabinet, 1-m-long

Dimensions: 1024x400x300 mm; fitted with gas springs, making it easier to open and close door

C55PTE-1,0

3. 055000319

Under-cabinet panel, 1-m-long

Dimensions: 1024x25x620 mm

Accommodates 2 power sockets (not included)



C55PM

Suspended cabinet, 1-m-long

Dimensions: 1024x400x300 mm; fitted with gas springs, making it easier to open and close door

C55PT1,0X0,6

..... 055000314

Under-cabinet panel, 1-m-long

Dimensions: 1024x25x620 mm

C55/PF


3 055000307

Perforated under-cabinet panel, 1-m-long

Perforated tool panel (1024x620 mm) designed to match **C55PT1,0X0.6**



Double central intermediate uprights



C55/2PM

3 055000301

Tool wall system with 2 suspended cabinets

- 2 suspended cabinets,1024x400x300 mm, fitted with gas springs, making it easier to open and close doors
- 2 wall panels, 1024x620 mm; can accommodate perforated tool panels C55/PF (to be ordered separately)
- Supplied with framework
- Matches 2-m-long workbench





C55PFA-1,0

<u>___ 055000316</u>

Self-supporting perforated panel, 1-m-long

Perforated steel tool panel (1024x25x1000 mm)



C55PM

3. 055000302

Suspended cabinet, 1-m-long

Dimensions: 1024x400x300 mm; fitted with gas springs, making it easier to open and close door

C55PTE-1.0

3. 055000319

Under-cabinet panel, 1-m-long

Dimensions: 1024x25x620 mm **Accommodates 2 power sock**

Accommodates 2 power sockets (not included)



C55PM

3. 055000302

Suspended cabinet, 1-m-long

Dimensions: 1024x400x300 mm; fitted with gas springs, making it easier to open and close door

C55PT1,0X0,6

<u>---</u> 055000314

Under-cabinet panel, 1-m-long

Dimensions: 1024x25x620 mm

C55/PF

3 055000307

Perforated under-cabinet panel, 1-m-long

Perforated tool panel (1024x620 mm) designed to match **C55PT1,0X0,6**



C55P/2MDX-SX

Right/left wall uprights, pair



C55P/MCD

__ 055000257

Double central intermediate uprights












Tool wall system with shutter

- Aluminium shutter, vertically adjustable, with lockRemovable perforated tool panel
- Supplied with framework
- 50-hook GPS kit included
- Matches 2-m-long workbench







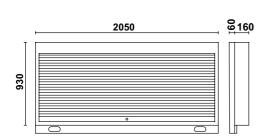






Tool wall system with shutter accommodating 2 power sockets

- Aluminium shutter, vertically adjustable, with lock
- Removable perforated tool panel
- Supplied with framework
- 50-hook GPS kit included
- · Accommodates power sockets (not included)
- Matches 2-m-long workbench





WALL SYSTEMS ASSORTMENTS

5958U

Assortment of 85 tools for universal use hooks included







5957U-P

Assortment of 133 tools for universal use hooks included



Qu 6 6 17 12 8 8	antity/Description pin punches 2 ÷ 8 mm 2 drift punches, 1 centre punch, 3 flat chisels with metal holder combination wrenches 6÷22 - 24 - 27 - 30 - 32 mm double open end wrenches 6x7 ÷ 30x32 mm offset hexagon key wrenches 2 ÷ 10 mm offset key wrenches, for Torx® head screws © T9 ÷ T40 adjustable wrench 250 mm	Beta N. 31/SP6 38/SP6 42NEW/S17X 55/S12X 96T/S8 97TX/SC8
13 8 7	1/2" square drive hexagon sockets with rail ○ 10 ÷ 22 mm 1/2" square drive hexagon sockets with rail ○ 23 ÷ 32 mm socket drivers for cross head Phillips® screws ◆ ◆ 1,2x65 - 1,2x8 - 1,6x9 - 2x12mm - PH1-PH2-PH3	920A/SB13 920A/SB8 920LH/SB7
1 1 1 1	circlip pliers straight, internal ○ 180 mm circlip pliers bent, internal ○ 170 mm circlip pliers straight, external ● 175 mm circlip pliers bent, external ● 175 mm slip joint pliers boxed joints 250 mm self - locking pliers 240 mm	1032 1034 1036 1038 1048 1052
1 1 8	electrician's scissors, straight blades set of screwdrivers 2,5x50 - 3x75 - 4x100 - 5,5x125 - 6,5x150 - PH0 - PH1 - PH2	1112 1128BMX 1263/D8
2 1 1 1	engineer's hammer 300 - 600 g soft face hammer 35 measuring tape 5 m flexible magnetic pick-up tool	1370 1390 1692/5 1712E/2
1 5 1	two cutting edges scraper 200 mm three - cutting edges scraper 200 mm second cut files 200 mm metal oil can 200 cc snap - off blade utility knife	1717A 1717B 1719BMA8/S5 1751 1771BM
1 1 1 1 1	1/2" drive extension bar 125 mm 1/2" drive extension bar 250 mm 1/2" drive universal joint 1/2" drive sliding T-handle 1/2" drive reversible ratchet ®	920/21 920/22 920/25 920/42 920/55
1 1 1 1 1 1 2	pry bar Diagonal cutting nippers ₹ 160 mm Heavy-duty diagonal cutting nippers ₹ 160 mm toggle lever assisted end cutting nippers ₹ 180 mm half-round needle nose pliers ■ 180 mm Extra-long needle nose pliers ● 160 mm Extra-long bent needle nose pliers ● 160 mm screwdrivers for cross head Phillips® screws	963 1082BM 1084BM 1092V 1150BM 1166BM 1168BM 1260
1 1 1	♠ 8x200 - 10x200 mm screwdrivers for cross head Phillips® screws ♠ PH3 8x150mm sliding gauge hacksaw frame, aluminium handle 420 mm	1262 1650 1725

Solutions

2m + 0.80





C55PFA-0,8

<u>___ 055000315</u>

Self-supporting perforated panel, 0.8-m-long

Perforated steel tool panel (800x25x1000 mm)



C55P/MCD

3 055000257

Double central intermediate uprights



C55PM/M0,8

3. 055000312

Suspended cabinet, 0.8-m-long

Dimensions: 800x400 mm; fitted with gas springs making it easier to open and close door


C55PTE-0.8

3 055000318

Under-cabinet panel, 0.8-m-long

Dimensions: 800x400 mm

Accommodates 1 power socket (not included)





C55PM/M0,8

3 055000312

Suspended cabinet, 0.8-m-long

Dimensions: 800x400 mm; fitted with gas springs making it easier to open and close door

C55PT0,8X0,6

055000313

Under-cabinet panel, 0.8-m-long

Dimensions: 800x25x620 mm

C55/1PF

Perforated under-cabinet panel, 0.8-m-long

Perforated tool panel (800x620 mm)







Two versions differ in worktop colour

Self-supporting complete corner

- Worktop (700x700 mm) with leas
- 2 upper tool wall systems complete with 2 fixing shelves (670x160 mm)





worktop colour

Corner worktop, 700x700 mm combination with legs

Painted sheet metal worktop (700x700 mm) covered with a shockproof, non-scratch PVC coat, resistant to hydrocarbons









Extension workbench, 1-m-long

Worktop (1024x700 mm) covered with a shockproof, non-scratch PVC coat, resistant to hydrocarbons

 Universal leg with vertically adjustable feet 1 fixed module: 7 drawers (588x367 mm) with ball bearing slides



To be used in combination with C55KAI



3 055000370

Upper corner with tool wall systems

- 2 perforated tool wall systems (700x1000 mm)
- 2 fixing shelves (670x160 mm)





New Item

3 055000421

Sheet metal tool cabinet with clear polycarbonate door

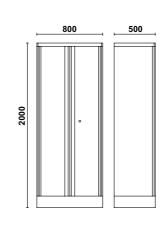
- 3 removable, vertically adjustable shelves
- With lock



C55AT2 New Item

Sheet metal tool cabinet with clear polycarbonate door

- 3 removable, vertically adjustable shelves
- With lock
- Usable interior dimensions: 1770x700x420 mm





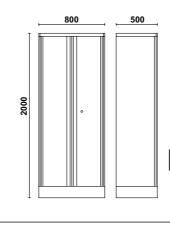
Sheet metal single-door tool cabinet

• 3 removable, vertically adjustable shelves



Sheet metal two-door tool cabinet

- 3 removable, vertically adjustable shelves
- With lock
- Usable interior dimensions: 1770x700x420 mm





C55A1/R42

3. 055000461

Interior shelf for tool cabinet C55A1



C55A2/R70

3. 055000462

Interior shelf for tool cabinet C55A2



Cargo cabinets

Developed on the basis of accurate research conducted with trained, professional users, they provide ideal solutions for working comfortably and rationally.

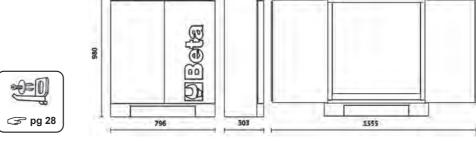
The opening system of the perforated panels of the two doors also allows

the interior surface to be made the most of.

Caratteristiche principali:

- 1 drawer with ball bearing slides.
- Easy tool layout according to users' needs.
 Easy wall mounting by means of two slots located at the back of the cabinet.
 Safety lock for both drawers and doors.
- Empty thermoformed tray for 1/2" sockets and accessories.









C45LMP


4. 045000320

LED lamp for workshop equipment combination C45 - RSC55

- Length: 630 mm
- Easy to fix under wall cabinet through adhesives
- ON/OFF switch
- 570 lumens

Input: 100-240V 0,6A Output: 12V 1.50A 18.0W





Wall-mounted bottle holder rack, made of steel



PM/6C

3 088880440

6-tray tool holder, made of plastic, with support

• Interior dimensions of trav: 80x60 mm



PM/5C

3 088880450

5-tray tool holder, made of plastic, with support

• Interior dimensions of trav: 95x120 mm



KIT/GPS

..... 088880119



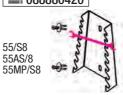




	Ø
088880250	6,5
088880251	9,5
088880252	13
088880253	16
088880254	19
088880255	25

S55/8

088880420

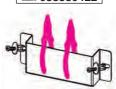


S55/12

55/S12 55/S12X 55AS/12 55MP/S12

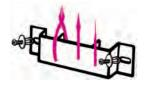
ST2P

. 088880422

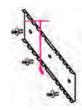


TSPP

088880402

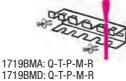


\$952/10



S1719BM

. 088880404





SGN



1290N-1292N-1299N/PZ

1201N-1202N-1209N/PZ

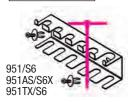
S42/17

088880428



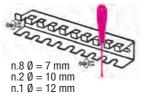
S951/6

088880429



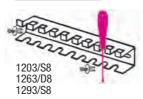
SPG11

088880910



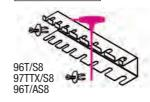
\$1203/8

. 088880430



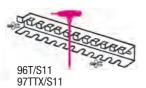
S96T/8

088880431



96T/SPV

· 000960958



YOUR COLOURS FOR YOUR WORKSHOP

RSC55 allows you to order the benches and tool wall system with shutter in a neutral (grey) version and customize the vertical coloured inserts by choosing from 7 different adhesive tapes.

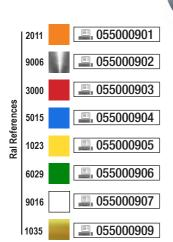
1. Order your modules in a neutral colour

2. Order the vertical insert

Now choose the colour to your taste or according to your company's colours.

C55STR Adhesive tape 25 m

allows to tailor the vertical tapes of garage furniture item C55












IMAGINE AND CREATE...

Configure your workshop in 3D online



STEP 1


Draw the walls

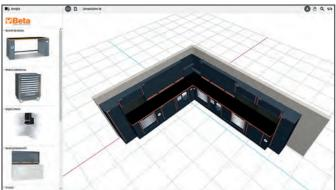
Create the walls according to the dimensions of your workshop.

STEP 2

Design your workbench system


Select and assemble the component parts, to make your own combination.





www.rsc55.com





STEP 3

View the result in 3D

The combination is immediately displayed in 3D and can be viewed from different angles.



STEP 4

Request a quote

Print the detail of the arrangement in PDF format and take it to your dealer to get a quote.



CUSTOMIZED MODULES ON REQUEST

Fill your drawers with customized modules in six steps


(Max size: 1100 x 600 mm)


Determine your needs and send your project to the Beta dealer

We will receive and codify your initial assortment of the project

3 We will execute the design



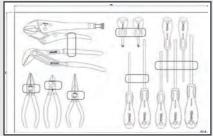




We will submit the final layout for your approval

















Beta Utensili S.p.A. via Volta, 18 20845 Sovico (MB) tel +39 039 20771 www.beta-tools.com







